ELEMENT CONTENT ANALYSIS OF *FICUS PALMATA* FORRSK. GROWN IN AZAD JAMMU AND KASHMIR

Ghazala Javed, Syed Abdul Majid and Saima Ashraf

Department of Botany, University of Azad jammu and Kashmir Muzaffarabad 13100, Pakistan

* Author for correspondence: key words: Ficus palmata, Ecotypes, drugs, elements, medicinal

ABSTRACT: Ficus palmata is a very potent medicinal and multipurpose plant which has gained global significance due to medicinal and multipurpose utility. It bear deep violet to black berries which are known to human being from centuries for their effects on health .The plant is wildly distributed throughout Azad Jammu and Kashmir It has attracted considerable attraction in the world mainly for its nutritional and medicinal value. Keeping in view the global importance of Ficus palmata and its presence in Azad Kashmir as wild forests in abundance this research was conducted to study the medicinally important minerals in 25 selected Fig ecotypes from variable locations in Azad Jammu and Kashmir. Calcium, Magnesium, Phosphorus and Iron were estimated by instrumental method. The results of the present study provide justification for the usage of these fruits in daily diet for nutrition as well as for medicinal usage and medicinal plants in the treatment of different diseases. The metal contents in the samples were found at level such as Calcium, Magnesium, iron and Phosphorus (1.54, 0.92, 1.58 and 1.88 mg/gm) respectively which play a vital role in cure of diseases. These results can give the importance about the wild edible fruits and used to set new standards for prescribing the dosage of the herbal drugs prepared from these plant materials in herbal remedies and in pharmaceutical companies

INTRODUCTION

The history of medicine and surgery dates back perhaps to the origin of the human race. Use of plants as a source of medicine has been inherited and is an important component of the health care system indifferent countries of the world. Traditional Unani medicine is a part of Pakistan culture. Pakistan is included in those countries where traditional Unani medicine is popularly practiced among the large segment of populations, the Unani medicine system originated in Greece was found by old ancient Greek philosophers [1]. The flora of Azad Jammu and Kashmir due to its diverse climatic conditions and many ecological regions is rich in medicinal plants. Azad Kashmir have been honored with colossal assorted greenery of enormous quality, which is inexhaustible as well as rich in hereditary differences and biochemical constituents of restorative significance [2].

The figs (Ficus species, Moraceae) are among the biggest genera of angiosperms with more or less 750 types of trees, epiphytes and bushes in tropical and subtropical areas around the world. Frodin [3] positioned them as the twenty-first biggest class of seed plants.

Ficus palmata is utilized as fuel wood and generally utilized for the successful treatment of numerous ailments, viz skin illnesses, ringworm, wound diseases and haemorrhoid [4, 5]. The fig organic product (Ficus palmata) is extremely feeding sustenance and utilized as a part of mechanical item under different structures, ie crisp, dried and canned, loaded down with nuts, secured with chocolate or aromatized in diverse ways [6, 7]. Ficus cordata Thunb (Moraceae) is a savana tree of around ten meters stature found in Senegal, Angola, South Africa and Cameroon [8]. The leaves of this plant are utilized against hyperesthesia, ataxia, muscle tremor and cushioning movements and can slaughter calves 48h after ingestion [9].Extra ethnopharmacological examinations demonstrated that the stem bark of this plant is utilized by some western Cameroonian customary healers for the treatment of jaundice; who can be a side effect of a few related liver maladies [10]. In the present study, an elemental assay was done by Ficus palmata which is very useful for man's consumption both as food and medicine.

MATERIAL AND METHODS

Ficus palmata grows extensively in Azad Kashmir. Different populations of Ficus palmata were selected and collected from different localities of Azad Kashmir areas in the 1st week of June when they were fully matured. These ecotypes were compared for different characters. These fruits were kept in plastic pots and transported to University of Azad jammu and Kashmir and were subjected to deep freezer at – 80°C

Ficus palmata fruit was used for mineral determination. Food and food products were first digested with acids to release the minerals. The acid digest was then diluted and used for mineral determination by instrumental method [11].

Preparation of acid digest

The powdered sample (1gm) of each *Ficus palmata* organic product was taken and it was exchanged to a digestion tubes. Concentrated HNO₃ (5 ml) of was included and kept in treater digester for 60 minutes at 70°C. The temperature was raised to 140°C, so that Nitrous acid fumes come out. The tubes were chilled off and 3 ml of HNO₃: HClO₄ (1:1) blends were included into it. The tube was warmed to 200°C so the white thick vapor of perchloric acid (HClO₄) vanished. The tubes were cooled and the substance were exchanged to a 50ml volumetric flask.. Volume was made upto the marked with refined water. The digest was put away in a refrigerator and was utilized for mineral determination [12].

Determination of Phosphorus by (Colorimetric Method)

In food material phosphorus was usually determined and expressed as phosphoric acid (P_2O_5). This may be done by colorimetry. In general, the food sample was digested (wet ashing). An aliquot was then used for the colorimetric determination of phosphorus. Five (5) ml aliquot was taken from the acid digest and same procedure was followed as used in the standardsolution. Noted the absorbency reading and determined the amount of phosphate from the standard curve. The phosphate was calculated content as mg / 100g sample.

Determination of Calcium using Murexide as an Indicator

The determination of Ca in the sample was based upon the principle of titration. The indicator Murexide and buffer formed the red color of the solution. The solution is then titrated against 0.01M solution of EDTA until the red color of the soln. changed to bluish-violet. One mole of 0.01M. $EDTA = 0.4008 \text{ mg of } Ca^{++}$.

Determination of Magnesium

The determination of Magnesium in the sample was based upon the principle of titration. The Eriochrome black T. indicator (EBT) and buffer were added to the sample, which formed the red color. The sample is then titrated against 0.1M EDTA until the color changed from red to blue. 1 ml. of $0.1M EDTA = 2.43 mgs Mg^2$

Determination of Iron (Fe)

Iron content was determined for nutritional reasons and to measure iron contamination of food. Iron in the sample reacts with certain reagent and produce color. Iron estimation was carried out spectrophotometrically by reacting iron with potassium thiocyanate. A red color complex of the iron forms, which was estimated in spectrophotometer at 447 nm. The iron was calculated as mg / 100 g of the sample.

Results and Discussion

Ficus palmata ecotypes were compared on the bases of Phosphorus, Calcium, Magnesium and Iron contents . Mean values and ANOVA were shown in the Table 1.All the mineral elements show significant results. Results were also

presented by graphs.

ANOVA				
Degree	24	24	24	24
of				
Freedom				
Sum of	9342.467	39223.787	7015.965	23.447
Squares				
Mean	389.269	1634.324	292.332	0.977
Squares				
F value	104.2879	11.1684	143.0347	80.8878
LSD	3.256	20.39	2.409	0.1846
@0.05				

Table 1: Mean values and Anova of mineral elements in Fruits of Ficus palmata

Phosphorus was estimated in ecotypes of Ficus palmata grown in AJK (Figure 1). Value of Phosphorus ranged from 64.2 to 99.76 mg/100g. Highest value was shown by ecotype E1 and lowest value was shown by ecotype E8. Most ecotypes show same results.

The highest value of Calcium was shown by E4 which was 250.7 mg/ 100g (Figure 2). Mean values of calcium ranged from 175 to 250 mg/100g. Lowest value of calcium was seen in ecotype E10 of Ficus palmata grown in AJK which is 175 mg/100g. Ecotypes E14, E24 and E25 also show highest values of approximately more than 200mg/100g .No specific difference was seen between ecotypes of Ficus palmata in response to the Calcium contents.

Highest value of Magnesium was observed in ecotype E18 which is 102.7 mg/100g and lowest value was observed in ecotype E13 which is 76.4 mg/100g (Figure3). Values of magnesium ranged from 62.4mg/100g to 102.7mg/100g which means that all ecotypes of Ficus palmata does not high diversity in Magnesium contents.

Ficus palmata ecotypes collected from diverse locations of AJK show significant difference in Iron contents (Figure 4). Values of Iron ranged from 1.4 to 3.53 mg/100g. The highest value was shown by ecotype E23 and lowest value was shown by ecotype E15. All ecotypes showed diversity in Iron contents.

Hegazy et al [13] reported that the Calcium, Magnesium, Iron and Phosphorus in Ficus palmata is 65, 37.67, 3.13, and 32.67 mg/100g respectively. Our result show higher values of these mineral elements than the Hegazy report. Chandra and Saklani [14] reported that the level of nutrients such as Calcium, Magnesium, Potassium and Phosphorus (1.54, 0.92 ,1.58 and 1.88 mg/gm) respectively . Our results also ranged between these values. The present study also agreed with [15] research which showed that mineral elements like Calcium Magnesium Iron and Phosphorus were found to be 0.071, 0.076, 0.004 and 0.034 respectively in Ficus palmata

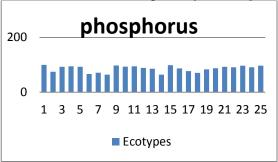


Fig. 1: comparison of phosphorus contents among 25 ecotypes of

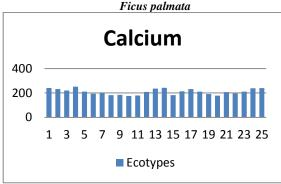


Fig. 2: Comparison of Calcium contents among 25 ecotypes of Ficus palmata

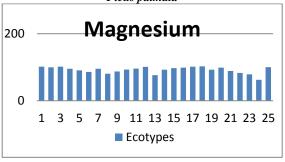


Fig. 3: Comparison of Magnesium contents among 25 ecotypes of Ficuspalmata

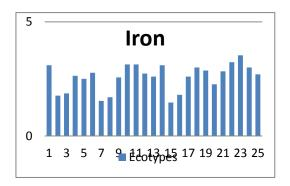


Fig. 4: Comparison of Iron contents among 25 ecotypes of Ficus palmata

Principle Component Analysis of mineral nutrients

Principal Component Analysis of mineral nutrients showed that all studied ecotypes of *Ficus palmata* grown in AJK can be many of these fruit contain elements of vital importance in divided in to four groups (Figure 5). The group1 consist of many of these fruit contain elements of vital importance in of many's metabolism and that are needed for growth ecotypes E3, E1, E24, E25, E12,E5 and E13 while ecotypes E15, man's metabolism and that are needed for growth, E9, E10, E11, E20 and E22 gathered in the second group is evident that they are important sources of essential mineral Similarly, the third group comprises of only four ecotypes elements in reasonable concentrations which have required in namely, E2, E13, E14 and E18 while the fourth group consist of treatment of many diseases. The similarity on the base of




Fig.5:PCA of mineral nutrients.

Cluster analysis of mineral nutrients

Dendrogram obtained using average linkage distance for mineral nutrients showed that all twenty five Ficus palmata ecotypes can be divided in to two main clusters. Cluster1 and Cluster2. (Figure 6).

Cluster 1

It consists of only seven ecotypes namely, E24, E13, E14, E2, E1, E25, and E4 in which E24 and E13 showed similarity to each other and form a group. The ecotype E14 and E2 from group 2 and showed 100% similarity to each other. Another group consist of E25 and E1while E4 form a sister cluster with this group. It can be analyzed that the ecotypes within group showed similarities to each other while the ecotypes out of groups showed dissimilarity to each other.

Cluster 2

Cluster 2 can be divided into two sub clusters and sub clusters also divided into six groups. In sub cluster 1 two

groups were formed in which ecotypes E22 and E19 were located in the same group while the ecotypes E10 and E11showed 100% similarity to each other and were placed in the same group. In sub cluster 2 four groups were formed in which ecotypes E21 and E5 showed similarity to each other and placed in the group 1 and ecotype E23 form sister cluster with this group. Second group consist of E16 and E12 and E3 form sister cluster with second group. Similarly, the third group consists of ecotypeE17 and E7 while E18 form sister cluster with this group. The ecotypes E8 and E9 form the fourth group. The ecotypes grouped in different clusters clearly indicated that on the basis of mineral nutrients, the diversity among them is not on geographic distance. The environmental factors including atmosphere and pollution, season of collection sample, age of plant and soil conditions in which plant grows effect the concentration of elements. As it varies from plant to plant and region to region. The elemental results of wild Ficus palmata fruits shows that developments, prevention and treatment of many diseases. It E6,E8,E17, E15 and E19. It was observed that there is a close morphological performance does not necessarily mean that relationship between the ecotypes of the same group while diversity was found among ecotypes of dissimilar group in biochemical. Many factors are involved in the synthesis of metabolites in addition to environmental and soil conditions.

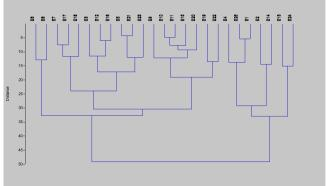


Fig.6: Dendrogram based on average linkage distance for mineral nutrients

CONCLUSION

In this study four elements were determined in different ecotypes of Ficus palmata plant and wild edible fruits of Ficus. Among the various elements detected in different medicinal plants of same genus used in the treatment of various diseases. The data obtained in present study will be helpful in the synthesis of new modern drugs with various combinations of plants which can be used in the cure of many diseases ethnomedicinally. However, moredetailed analysis of chemical composition of the following medicinal plants is required. The elemental results of wild edible fruits shows that many of these fruit contain elements of vital importance in needed man's metabolism and that are growth, developments, prevention and treatment of many diseases. It is evident that they are important sources of

essential mineral elements in reasonable concentrations which have required in the treatment of many diseases.

REFRENCES

- 1. Goodman, R.M., S. Speer, K. Mcleroy. "Identifying and dining the dimensions of community capacity to provide a basis for measurement". *Health Education and Behavior*, **25**:258-278 (1998)
- 2. Khan, M. "Biological activity and Phytochemical Study of selected Medicinal Plants". Thesis (Ph.D) Quaid-i-Azam University Islamabad (2010)
- 3. Frodin, G.D. "History and Concepts of Big Plant Genera". *Taxon* Vol. **53**, No. 3: pp. 753-776 (2004)
- Manandhar, N. P."A survey of medicinal plants of Jajarkot district, Nepal." J. Ethnopharmacology. 48:1-6 (1995)
- 5. Sabeen, M. and S. "Ahmad. Exploring the folk medicinal flora of Abbotaabad city, Pakistan", *Ethno botanical Leaflets.*, **13**: 810-33(2009)
- 6. Guasmi, F., A. "Ferchichi, K. fares and L. touil. "Identification and differentiation of Ficus carica L. cultivars using inter simple sequence repeat markers". *Afri. J. of Biotech.*, **5**(15): 1370-1374 (2006)
- 7. Palopoli, G. "Characterization and identification of Tunisian olive tree varieties by microsattelite markers". *Agricul.science*, **112**(113):23–26 (1990)
- 9. Poumale P, J. Kengap, C. Tchouankeu, F. Keumedjio, H. Laatschand B.T. Ngadjui. "Pentacyclic triterpenes and other constituents from *Ficus cordata* (Moraceae)". *Z .Naturforsch.* **63**:1335-1338 (2008)
- Donfack, H. J, R. T. Kengap, B. Ngameni, P. D. Chuisseu, A. N. Tchana, D. Buonocore B. T. Ngadjui, P. F. Moundipaand and F. Marzatico. "Ficus cordata").

- Thunb (Moraceae) is a potential source of some hepatoprotective and antioxidant compounds". *Pharmacologia*, **2**(5): 137-145 (2011)
- Shah, A. H., S. D. Ahmed, S. M. Sabir, F. Batool, S. Arifand I.Khaliq. "Biochemical and nutritional evaluation of Sea buckthorn (Hippophaerhamnoides spp. Turkestanica) from different locations of Pakistan". *Pak. J. Bot.*, 39(6): 2059-2065 (2007)
- 12. Shah, A. H., S. D. Ahmed, K. Ishtiaque, F. Batool, H. Lutful, and S. R. Pearce. "Evaluation of Phylogenetic relationship among Sea buckthorn (Hippophaer hamnoides spp. Turkestanica), wild ecotypes from Pakistan using Amplified Fragment Length Polymorphism (AFLP)". Pak. J. Bot., 41: 2419-2426(2009)
- 13. Hegazy1, A. K., S. L. Al-Rowaily, M. Faisal1, A. A. Alatar1, M. I. El-Bana and A. M. A. Saeed. "Nutritive value and antioxidant activity of some edible wild fruits in the Middle East". *J. of medi. plant research*, 7(15):.938-946 (2013)
- 14. Chandra, S. and S. Saklani. "Evaluation of Nutritional profile, medicinal value and quantitative estimation in different parts of *Pyrus pashia*, *Ficus palmata* and *Pyracantha crenulata*", *JGTPS*, Vol. 2, PP -350-354 (2011).
- 14. Saklani, S. and S. Chandra. "Antimicrobial activity, nutritional profile and quantitative study of different fractions of *Ficus palmata*". *International Research J. Plant Science*., **2**(11): 332-337(2011).
- 15. Yogesh, J., A. K. Joshi, N. Prasad and D. Juyal . "A review on Ficus palmata (Wild Himalayan Fig)". *The J. of Phytopharma*., **3**(5): 374-377 (2014